P1 First Day of School 2 Jan 2025



Outline

- 1. Welcome
- 2. Arrival
- 3. Recess
- 4. Dismissal
- 5. Things to Bring
- 6. Parent-Teacher Meeting (13 Jan, Monday)
- 7. Contact Us



1. Welcome

Welcome to the RGPS Family!

Your child may feel anxious about being in a new environment, hence we ask for your trust and cooperation as we work with the children to adjust to school.

Orientation for P1 students includes familiarizing them with arrival, recess and dismissal routines, and we will provide enough time and support for the students to settle in.

Subsequently, there will be parent-teacher meeting for you to get to know the teachers and the school programmes.

2. Arrival

- Students should report to the school hall by 7.25am.
- Teachers will be present at the various arrival points to guide and assist the students.

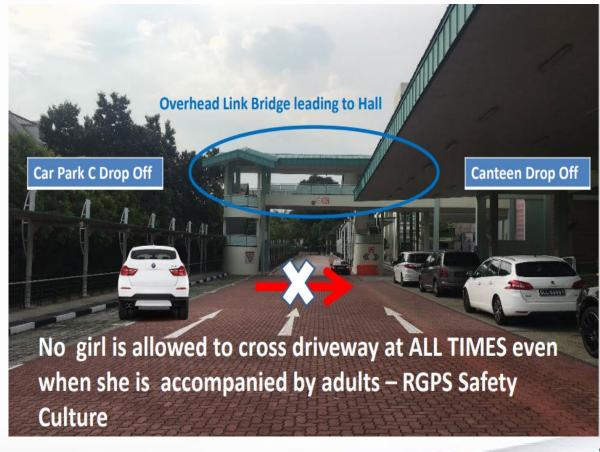
Mode of Arrival	Instructions	
School Bus	Students will be guided from the drop off point to the Hall.	
Parents driving into school	 Students should alight at Car Park C or Canteen Drop Off. (See next slide) Parents are not allowed to disembark or park in the school 	
Walking in via Gate 1	 Each student can be accompanied by 1 parent to the Canteen, where teachers will take over and guide her to the Hall. Parents are to exit the school once the students proceed to the Hall. 	

2. Arrival – Morning Drop Off

Two Lanes after Entrance from



Two Drop Off Points



3. Recess

- Only 1 parent per child is allowed into the school canteen during recess. You can stay with your child in the canteen during that period.
- Teachers will be in the canteen to assist the students on the first day and each child will have a P4 buddy from the second day onwards.
- Students will also have a snack break in the classrooms at 11.30am.



3. Recess

Classes	Recess Timing	Zones for Parents (see next slide)
1A	8 – 8.30 am	A
1B	8 – 8.30 am	В
1C	8 – 8.30 am	С
1D	8.40 – 9.10 am	Α
1E	8.40 – 9.10 am	В
1F	8.40 – 9.10 am	С
1G	9.20 – 9.50 am	Α
1H	9.20 – 9.50 am	В
11	9.20 – 9.50 am	С

Note:

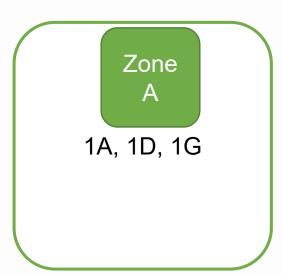
- Parents can enter the school 10 min before recess starts via Gate 1 and should leave the school 5 min before recess ends via Gate 2.
- Parents are to stay within the Zone allocated based on your child's class.

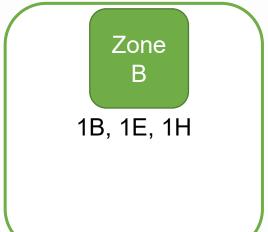
Gate 1

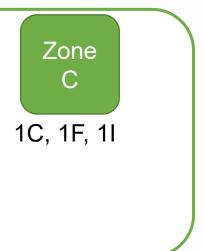
3. Recess – Canteen Layout

Stall 1 Canteen Stalls Stall 10

Parade Square









3. Recess - Canteen Stalls

Stall No.	Type of Food Sold	Example	Price Range of Food
2	Fruit, Juice & Drinks	Cut Fruit, Fruit Juice, Milk	\$0.50 - \$1.80
4	Chinese Mixed Rice	Rice, Steamed Egg, Chicken, Vegetables	\$1.50 - \$3
5	Noodles	Fishball, Dry & Soup Noodles	\$1.30 - \$3
6	Halal Snacks & Food	Buns, Waffles, Rice/Noodles	\$0.60 - \$2.50
9	Western Food	Pizza, Pasta, Cookies, Brownies	\$1 - \$3.20
10	Hot & Cold Drinks	Milo, Bottled Drinks	\$0.60 - \$1.50

4. Dismissal


- Students will be dismissed at 1.20pm.
- Teachers will be present at the various dismissal points to guide and assist the students.

Mode of Dismissal	Instructions	
School Bus	Students will be guided to their respective buses.	
Parents driving into school	 The school gate will be opened at 1.40pm, after the school buses leave. Vehicles are not allowed to wait outside the school before 1.35pm. The pick-up point is at the Canteen (see next slide). Parents are not allowed to disembark or park in the school. 	
Walking Home via Gate 1	 Parents should arrive at Gate 1 by 1.20pm. (parents can wait at the parents waiting area) Teachers will lead the students to the parents waiting area. 	
School-Based Student Care (SCC)	Students will be picked up by SCC staff from the classrooms and guided to the canteen for lunch.	

4. Dismissal – Pick Up by Vehicles



- Gate 2 will be opened
- Prepare a A3 paper with your child's name and class written in BOLD and big letters for easy identification from afar
- Get your child to remember your car plate number
- Watch out for pupils and staff crossing Gate 2 (Yellow Markings)



Canteen Pick Up Point for P1-P4

Things to bring every day:

- Stationery (including coloured pencils)
- A story book
- •A healthy snack for Snack Time at 11.30am
- •Bring healthy snacks such as sandwich, cereal bar or fruits (pack in a lunch box)
- •Do not bring potato chips, candies, chocolates or soft drinks
- •Tissues, wipes and hand sanitiser (optional)
- Temporary name tag with lanyard (prepared by school).
- •Circle to indicate dismissal arrangement on the name tag.

СР	If you are picking your child via car at the canteen pick-up point	
Gate 1	If you are picking your child from the main gate next to the guard house	
Student Care If your child is going to the student care after school		
Bus Number	If your child is going home by the school bus. Please indicate the bus number	



Things to bring on first day of school, 2 Jan 2025:

- Report Book
- FTGP Book (Fill in Name, Class & School on Page 1)
- My Physical Education Journal



Things to bring on second day of school, 3 Jan 2025:

English

- 1 Broad Single-Lined Exercise Book (Spelling)
- Social Studies Activity Book

Mathematics

Primary Mathematics Practice Book 1A

Chinese Language

- Chinese Language for Primary Schools Activity Book 1A
- Chinese Language for Primary Schools Writing Exercise Book 1A
- Character and Citizenship Education

Malay Language

- Malay Language for Primary Schools (Cita) Activity Book 1A
- 2 Broad Single-Lined Exercise Books
- Character and Citizenship Education

Tamil Language

- Tamil Language for Primary Schools (Inbathamizh) Activity Book 1A
- 2 Broad Single-Lined Exercise Books
- Tamil Language for Primary Schools (Inbathamizh) Penmanship 1A
- Character and Citizenship Education



Note:

Please write your child's full name and class on the cover page of all the books as well as on their belongings such as water bottle, pencil case, wallet, files etc.

Your child will be issued with a school journal and her personal oral digital thermometer on the second day of school. After which, she should bring them to school every day.



6. Parent-Teacher Meeting

We have organized a Parent-Teacher Meeting on 13 January, Monday (2.30pm to 4.30pm) to brief you on school matters. Details will be sent in a separate PG.



7. Contact Us

Should you have any queries, you may:

Call the General Office at 6468 4377 8am to 5pm, Monday to Friday

OR

Write to us at rgps@moe.edu.sg

We look forward to partnering you in the students' growth.